ST.PETE CLEARWATER Destination Metrics December 2023

II there a

# New! Symphony Data in Destination Metrics

### **Tool Overview**

• Symphony dashboard tool allows VSPC Team better access to data in one place.

### What's Changing in This Report

- Standardized display
- New sources included
- More department metrics in report



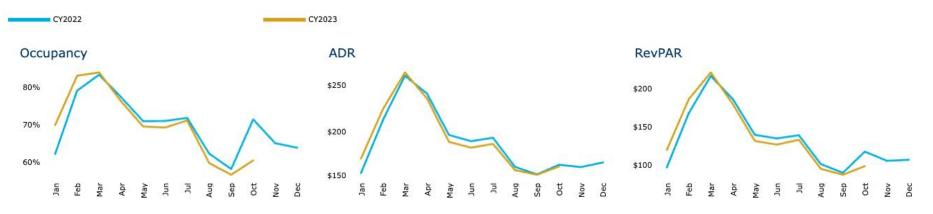
### Monthly STR Snapshot: October 2023

	Occupancy	ADR	RevPAR	Supply	Demand	Revenue
	60.7%	\$162.81	\$98.74	695.5K	421.8K	\$68.7M
Change vs. Previous Year	▼ -15.2%	▼ -1.1%	▼ -16.1%	▲ 1.8%	▼ -13.6%	▼ -14.6%
YTD Calendar Year	70.0%	\$196.43	\$137.41	6.8M	4.8M	\$936.0M
YTD Change vs. Previous Year	▼ -1.2%	▲ 0.1%	▼ -1.1%	▲ 0.8%	▼ -0.4%	▼ -0.3%





### Year-to-Date Trends



### Takeaway

- October 2022 saw abnormal increase in travel due to Hurricane Ian.
- This benefited Pinellas County in both October and November last year.

### Short-term Rental

ADR O			Adjusted Paid & Owner Occupancy 💿			
\$173	<b>▲0%</b>	\$173 compare	56.2%	<b>▼9%</b>	61.6% compare	
Avg. Length of Stay			Avg. Total Stay Value			
5.5 primary	<b>▼</b> 5%	5.8 compare	\$1.2K	-8%	\$1.4K	

### Takeaway

- Similar trends as hotel data reflected short-term rental data provided by Key Data
- 32 properties reporting 2666 active units



### **TDT Collections**

Gross Tax	2020	2021	2022	2023	2024
October Collections	\$4.1 million	\$3.5 million	5.9 million	\$6.5 million	\$6.0 million

### Takeaway

- TDT Collections down from last year due to Hurricane Ian
- However, numbers are in line with post-pandemic boon



### **Traveler Sentiment** State of the American Traveler, Future Partners October 2023



### ST.PETE Clearwater

### Current Financial Sentiment Americans Have Not had this Level of Positive Financial Sentiment Since March 2022

#### Question:

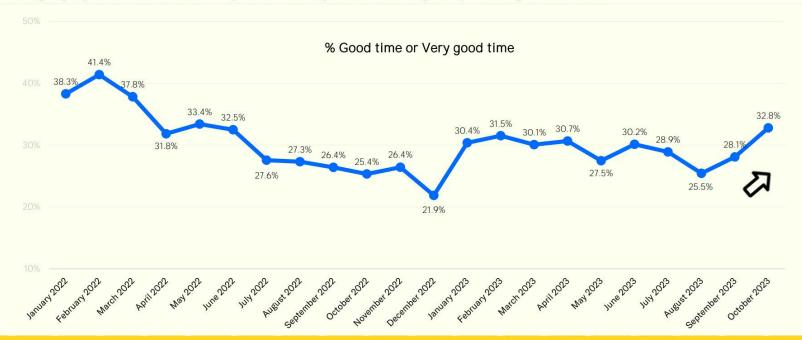
Would you say that you (and your household) are better off or worse off financially than you were a year ago?



### Current Travel Sentiment This is the Best Americans have Felt about Travel Spending all Year

Question:

Thinking only of your household's finances, do you feel NOW is a good or bad time for you to spend money on leisure travel?



### Expected Travel Spend Average Travel Budgets Remain Stubbornly Below Last Year's Levels

#### Question:

How much IN TOTAL is the maximum you will spend on leisure travel (including airfare, accommodations and all other trip related spending) during the NEXT 12 MONTHS? Maximum I would spend on leisure travel (next 12 months):



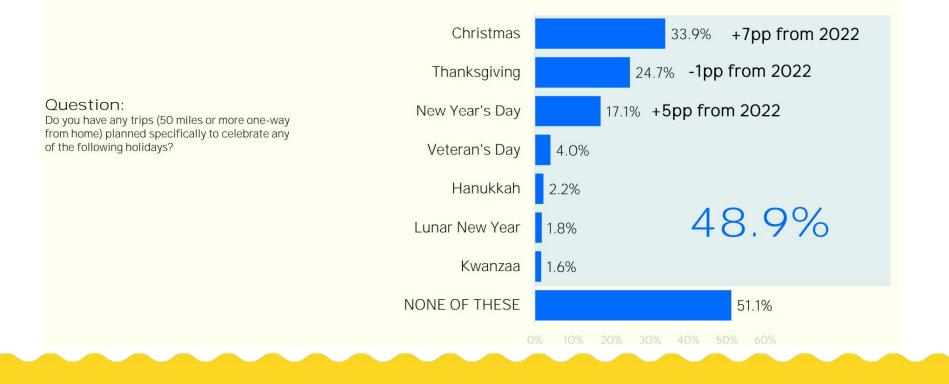
### **Future Financial Optimism**

Question:

LOOKING FORWARD - Do you feel that a year from now, you (and your household) will be better off financially, or worse off, or just about the same as now?



### Holiday Trips Nearly Half of American Travelers Will Take a Holiday Trip in the Coming Months



### Visitor Profile Snapshot Future Partners, September profile

### ST.PETE CLEARWATER

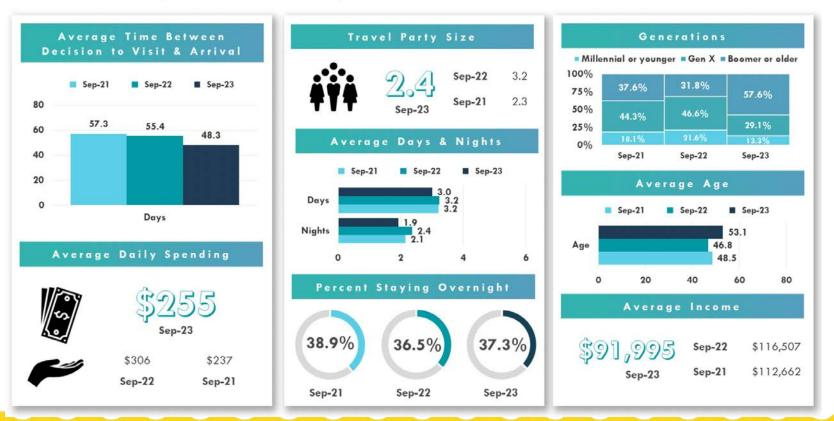
### September Trends

- Decision Time to visit decreased by one week from 55.4 days to 48.3.
- Average Travel Party and Daily Spending size was smaller than 2022, but on par with 2021.
- Daytrip visitors increasingly tend to be older. The average age of the daytrip traveler surveyed in 2022 was 8 years younger than in 2023.
- Daily spend tends to be at or above 2021 levels for both day trippers and visitors, but reported average income remains below both 2022 and 2021.

### September 2023 Visitor Profile

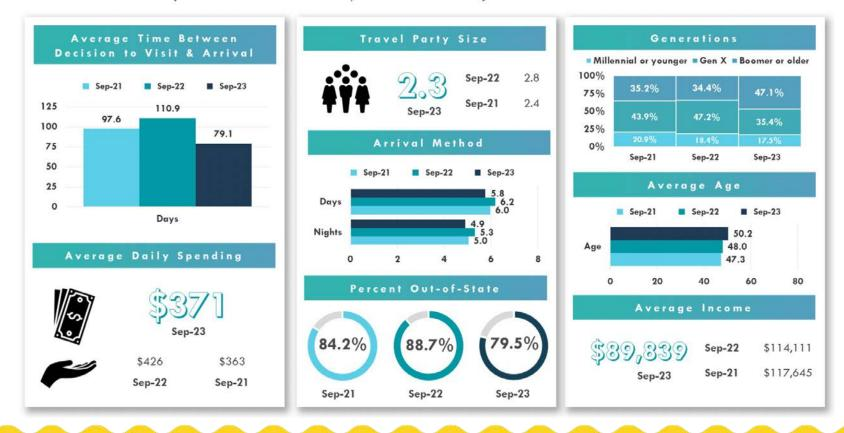
### VISIT ST. PETE/CLEARWATER September 2023

**Future Partners** 



### September 2023 Visitor Profile - Overnight VISIT ST. PETE/CLEARWATER September 2023 - Overnight

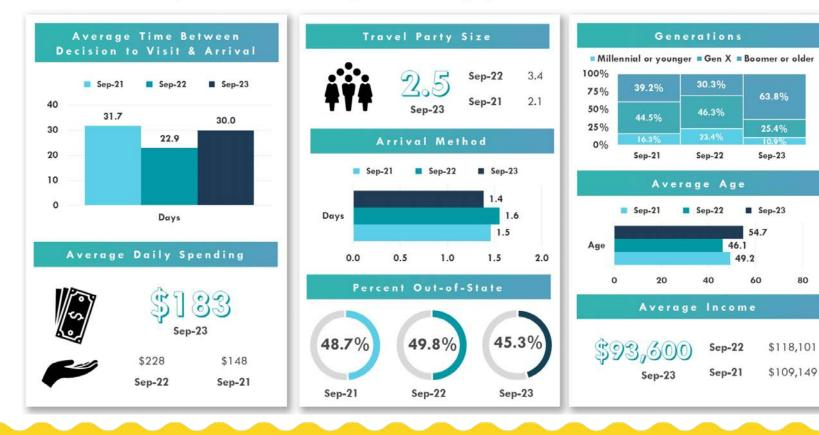
#### **Future Partners**



### September 2023 Visitor Profile - Daytrip VISIT ST. PETE/CLEARWATER September 2023 - Daytrip

### Future Partners

80



## Thank you!

### ST.PETE CLEARWATER